

Summary of City of Oakland Impact Fees Effective July 1, 2023

There are three different Impact Fees per Oakland Municipal Code ("OMC") Chapters 15.72 and 15.74: (1) Affordable Housing Impact Fees, (2) Capital Improvements Impact Fees, and (3) Transportation Impact Fees¹¹. These fees are listed below by zone along with the total of all three new impact fees together.

There are three different Impact Fee Zones for <u>residential</u> projects. The maps of these zones are at the end of this handout. The nonresidential project Impact Fees are the same citywide. For additional information and handouts visit the website at <u>www.oaklandca.gov/topics/impactfees</u>.

Table 1: Residential Impact Fees for Zone 1

Table 1. Nesidential impact 1 des 101 2011e 1										
Residential Impact Fees (Fee Per Housing Unit)										
The Date is Based on When the Applicant Applies for Building Permit										
Housing	Fee Category	7/1/17-	7/1/18-	7/1/19-	7/1/20-	9/20/21-	7/1/22-	7/1/23-		
Use Type		6/30/18	6/3/19	6/30/20	9/19/21	6/30/22	6/30/23	6/30/24		
Multi-family	Affordable Hsg.	\$11,500	\$22,000	\$22,000	\$22,000	\$23,166	\$26,652.49	\$29,657.73		
	Capital Imp.	\$750	\$1,250	\$1,250	\$1,250	\$1,316	\$1,515.00	\$1,686		
	Transportation	\$750	\$750	\$750	\$750	\$790	\$909.00	\$1,012		
	Total	\$13,000	\$24,000	\$24,000	\$24,000	\$25,272	\$29,076.49	\$32,355.73		
Townhome	Affordable Hsg.	\$12,000	\$20,000	\$20,000	\$20,000	\$21,060	\$24,229.53	\$26.961.57		
	Capital Imp.	\$1,000	\$3,000	\$3,000	\$3,000	\$3,159	\$3,635.00	\$4,045		
	Transportation	\$1,000	\$1,000	\$1,000	\$1,000	\$1,053	\$1,212.00	\$1,349		
	Total	\$14,000	\$24,000	\$24,000	\$24,000	\$25,272	\$29,076.53	\$32,355.57		
Single-	Affordable Hsg.	\$12,500	\$23,000	\$23,000	\$23,000	\$24,219	\$27,863.96	\$31,005.81		
family	Capital Imp.	\$2,000	\$4,000	\$4,000	\$4,000	\$4,212	\$4,846.00	\$5,392		
-	Transportation	\$1,000	\$1,000	\$1,000	\$1,000	\$1,053	\$1,212.00	\$1,349		
	Total	\$15,500	\$28,000	\$28,000	\$28,000	\$29.484	\$33,921.96	\$37,746.81		

Table 2: Residential Impact Fees for Zone 2

Table 2. Residential impact Fees for Zone 2										
Residential Impact Fees (Fee Per Housing Unit)										
The Date is Based on When the Applicant Applies for Building Permit										
Housing	Fee Category	7/1/17-	7/1/18-	7/1/19-	7/1/20-	9/20/21-	7/1/22-	7/1/23-		
Use Type		6/30/18	6/3/19	6/30/20	9/19/21	6/30/22	6/30/23	6/30/24		
Multi-family	Affordable Hsg.	\$9,250	\$17,750	\$17,750	\$17,750	\$18,691	\$21,504.00	\$23,928.72		
	Capital Imp.	\$500	\$750	\$750	\$750	\$790	\$909.00	\$1,012		
	Transportation	\$750	\$750	\$750	\$750	\$790	\$909.00	\$1,012		
	Total	\$10,500	\$19,250	\$19,250	\$19,250	\$20,271	\$23,322.00	\$25,952.72		
Townhome	Affordable Hsg.	\$7,200	\$14,250	\$14,250	\$14,250	\$15,005	\$17,263.26	\$19,209.81		
	Capital Imp.	\$1,000	\$2,000	\$2,000	\$2,000	\$2,106	\$2,423.00	\$2,696		
	Transportation	\$1,000	\$1,000	\$1,000	\$1,000	\$1,053	\$1,212.00	\$1,349		
	Total	\$9,200	\$17,250	\$17,250	\$17,250	\$18,164	\$20,898.26	\$23,254.81		
Single-	Affordable Hsg.	\$9,000	\$16,500	\$16,500	\$16,500	\$17,375	\$19,989.94	\$22,243.94		
family	Capital Imp.	\$1,500	\$3,000	\$3,000	\$3,000	\$3,159	\$3,635.00	\$4,045		
10										
	Transportation	\$1,000	\$1,000	\$1,000	\$1,000	\$1,053	\$1,212.00	\$1,349		

¹ For Office and Warehouse uses there is also a Jobs/Housing Impact Fee (OMC Chapter 15.68).

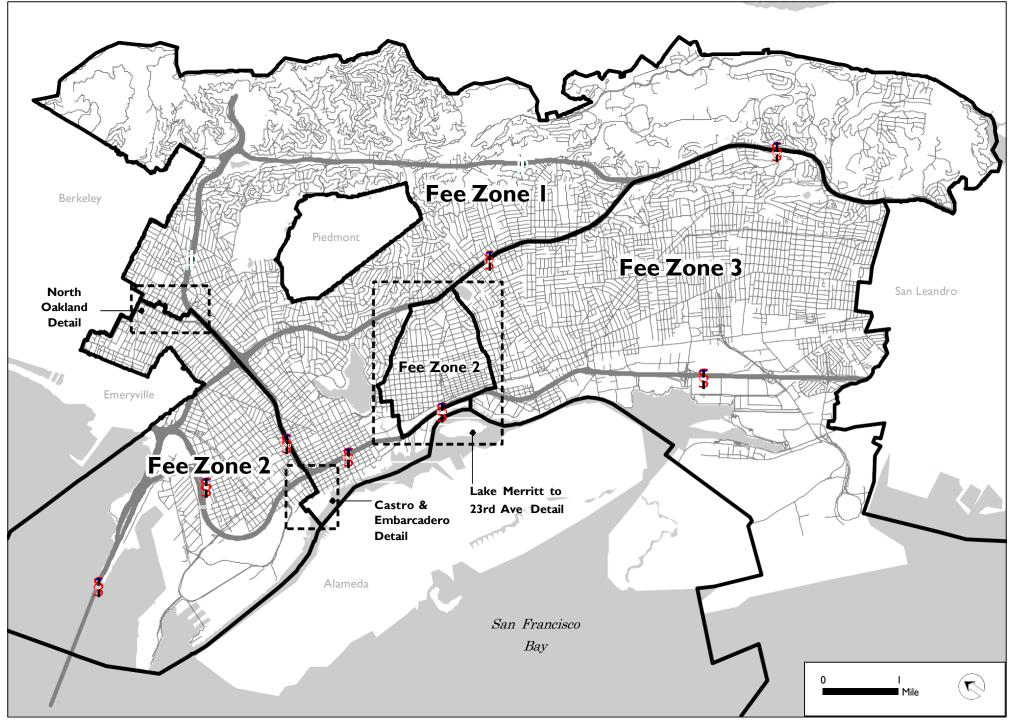


Table 3: Residential Impact Fees for Zone 3

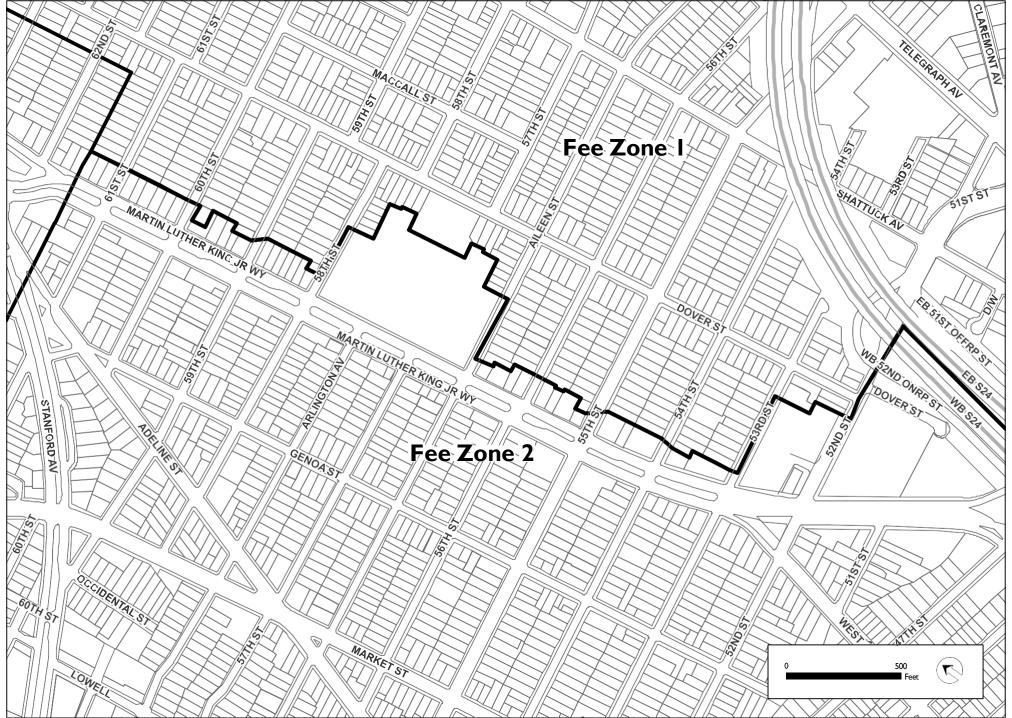
Table 3. Residential impact rees for Zone 3										
Residential Impact Fees (Fee Per Housing Unit)										
The Date is Based on When the Applicant Applies for Building Permit										
Housing	Fee Category	7/1/17-	7/1/18-	7/1/19-	7/1/20-	9/20/21-	7/1/22-	7/1/23-		
Use Type		6/30/18	6/3/19	6/30/20	9/19/21	6/30/22	6/30/23	6/30/24		
Multi-family	Affordable Hsg.	\$0	\$3,000	\$6,000	\$12,000	\$12,636	\$14,537.72	\$16,176.94		
	Capital Imp.	\$0	\$0	\$0	\$250	\$263	\$303.00	\$337		
	Transportation	\$710	\$750	\$750	\$750	\$790	\$909.00	\$1,012		
	Total	\$710	\$3,750	\$6,750	\$13,000	\$13,689	\$15,749.72	\$17,525.94		
Townhome	Affordable Hsg.	\$0	\$1,000	\$4,000	\$8,000	\$8,424	\$9,691.82	\$10,784.63		
	Capital Imp.	\$0	\$1,000	\$1,000	\$1,000	\$1,053	\$1,212.00	\$1,349		
	Transportation	\$1,000	\$1,000	\$1,000	\$1,000	\$1,053	\$1,212.00	\$1,349		
	Total	\$1,000	\$3,000	\$6,000	\$10,000	\$10,530	\$12,115.82	\$13,482.63		
Single-	Affordable Hsg.	\$0	\$1,000	\$4,000	\$8,000	\$8,424	\$9,691.81	\$10,784.63		
Cirigio	,	ΨΟ	Ψ1,000	ψ -7,000	ΨΟ,ΟΟΟ	$\psi O, \neg Z \neg$	ψ5,051.01	Ψ10,101.00		
family	Capital Imp.	\$0	\$1,000	\$1,000	\$1,000	\$1,053	\$1,212.00	\$1,349		
			. ,			· · ·				

Table 4: Nonresidential Impact Fees

Nonresidential Impact Fees (Fee Per Square Foot)										
The Date is Based on When the Applicant Applies for Building Permit										
Use	Fee Category	7/1/17-	7/1/18-	7/1/19-	7/1/20-	9/20/21-	7/1/22-	7/1/23-		
Type		6/30/18	6/3/19	6/30/20	9/19/21	6/30/22	6/30/23	6/30/24		
Office*	Capital Imp.	\$0.00	\$1.00	\$1.00	\$2.00	\$2.11	\$2.43	\$2.70		
	Transportation	\$0.85	\$1.00	\$1.00	\$2.00	\$2.11	\$2.43	\$2.70		
	Total	\$0.85	\$2.00	\$2.00	\$4.00	\$4.22	\$4.86	\$5.40		
Retail,	Capital Imp.	\$0.15	\$0.25	\$0.25	\$0.50	\$0.53	\$0.61	\$068		
Freestanding	Transportation	\$0.75	\$0.75	\$0.75	\$0.75	\$0.79	\$0.91	\$1.01		
	Total	\$0.90	\$1.00	\$1.00	\$1.25	\$1.32	\$1.52	\$1.69		
Retail,	Capital Imp.	\$0.00	\$0.00	\$0.00	\$0.00	\$0.00	\$0.00	\$0.00		
Ground	Transportation	\$0.75	\$0.75	\$0.75	\$0.75	\$0.79	\$0.91	\$1.01		
Floor	Total	\$0.75	\$0.75	\$0.75	\$0.75	\$0.79	\$0.91	\$1.01		
Industrial	Capital Imp.	\$0.40	\$0.75	\$0.75	\$1.00	\$1.05	\$1.21	\$1.35		
	Transportation	\$0.55	\$0.55	\$0.55	\$0.55	\$0.58	\$0.67	\$0.75		
	Total	\$0.95	\$1.30	\$1.30	\$1.55	\$1.63	\$1.88	\$2.10		
Warehouse	Capital Imp.	\$0.90	\$1.00	\$1.00	\$1.00	\$1.05	\$1.21	\$1.35		
	Transportation	\$0.35	\$0.35	\$0.35	\$0.35	\$0.37	\$0.43	\$0.48		
	Total	\$1.25	\$1.35	\$1.35	\$1.35	\$1.42	\$1.64	\$1.83		
Hotel/Motel	Capital Imp.	\$0.20	\$0.35	\$0.35	\$0.60	\$0.63	\$0.73	\$0.81		
	Transportation	\$0.65	\$0.65	\$0.65	\$0.65	\$0.68	\$0.79	\$0.88		
	Total	\$0.90	\$1.00	\$1.00	\$1.25	\$1.31	\$1.52	\$1.69		
Institutional	Capital Imp.	\$2.50	\$2.50	\$2.50	\$3.00	\$3.16	\$3.64	\$4.05		
	Transportation	\$1.20	\$2.00	\$2.00	\$3.00	\$3.16	\$3.64	\$4.05		
	Total	\$3.70	\$4.50	\$4.50	\$6.00	\$6.32	\$7.28	\$8.10		

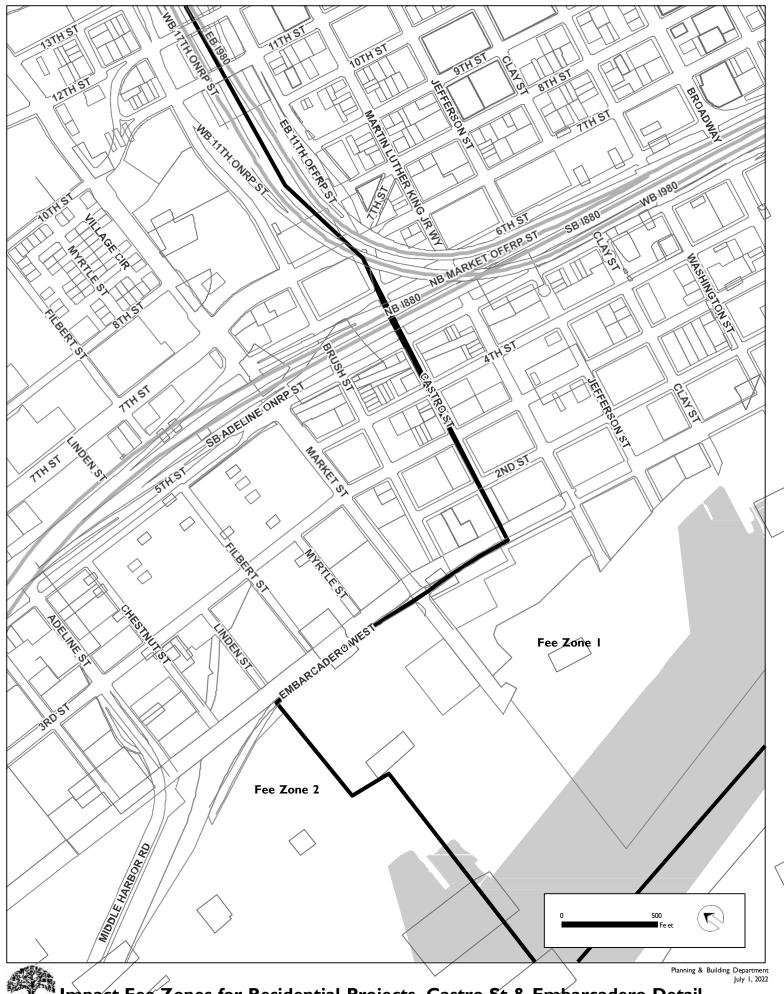




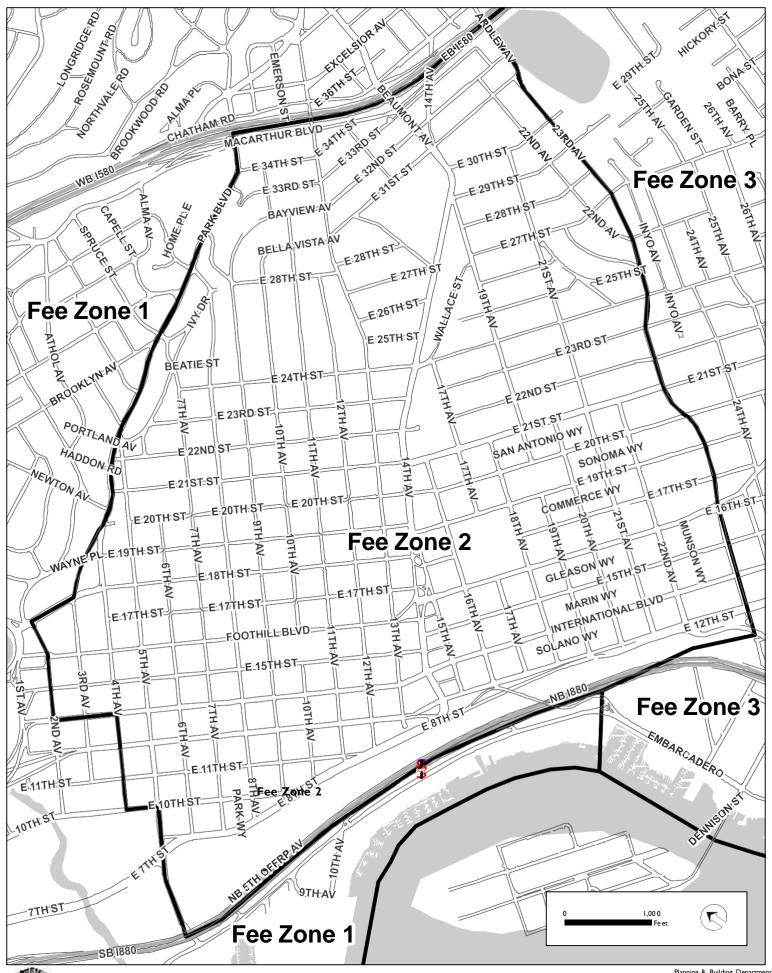




Planning & Building Department July 1, 2022



Impact Fee Zones for Residential Projects- Castro St & Embarcadero Detail



Planning & Building Department July 1, 2022