

2018 City of Oakland Budget Priorities Survey

Key findings from a survey of Oakland residents conducted December 7-20, 2018



Summary Findings

Summary Findings

- ✓ Overall, Oakland residents continue to largely enjoy the City's quality of life, though a bit less than in recent years.
- ✓ Housing and homelessness are overwhelmingly the top concerns for residents, outstripping any other priority by a wide margin.
- ✓ Residents prefer paying more to maintain or improve a wide variety of City services and programs, with street repairs, youth programs, and services for the homeless at the top of the list.
- ✓ When it comes to communities of color, top-tier City investments have to do with reducing violence and police use of force, and improving health outcomes for children.









Survey Specifications

- ✓ The CFP states that the Budget Survey is basis and tool for the Mayor and Council to begin discussing priorities for the coming biennial budget cycle
- √ 1,595 interviews with randomly selected Oakland residents conducted in English, Spanish and Chinese (target of 1,200 interviews, but we had a particularly robust online response)
- ✓ Margin of sampling error of ±2.5% at the 95% confidence interval (±6.3% ±6.6% in each City Council District)
- ✓ Survey conducted using a random a list of residential addresses.
- ✓ Participants were invited to participate by phone call, an email, or a postcard and respond via phone interviews or online.



Profile of Survey Respondents

Age, Race/Ethnicity, Language, and Gender

Age		
60+	22%	
50-59	15%	
40-49	17%	
30-39	23%	
18-29	20%	
Refused	3%	

Race/Ethnicity			
Asian or Pacific Islander	17%		
Latino	21%		
African American	25%		
White	29%		
Mixed/Other/Refused	9%		

Gender		
Male	48%	
Female	50%	
Something Else/Refused	2%	

Survey Language			
English	88%		
Spanish	8%		
Chinese	3%		



Education, Household Income, and National Origin

Education			
Post-Graduate Educated	21%		
Four-year College Graduates	24%		
Some College/ Business/Associates Degree	27%		
High School or Less	27%		
Refused	1%		

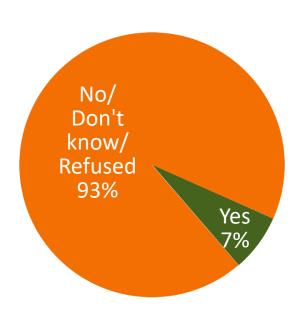
Household Income			
\$150,000 and over	20%		
\$100,001-\$150,000	14%		
\$60,001-\$100,000	19%		
\$30,001-\$60,000	17%		
\$30,000 and under	20%		
Refused	11%		

National Origin			
Immigrated	23%		
Born in US	76%		
Don't Know/NA	1%		



7% of respondents reported lack of permanent housing in the last year; and 6% live with a currently of formerly incarcerated person.

In the last year, have you been without permanent housing, that is, have you slept in a car, outdoors, or stayed temporarily with friends or family?



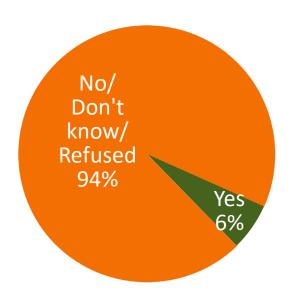
Who Has a Close Tie to an Incarcerated Person?

- Housing insecure in the last year
- Men without a college education
- Latino residents
- 21 to 40 years in Oakland
- African-Americans
- Unmarried men

Who were most likely to lack permanent housing?

- A family member has been incarcerated
- Household incomes under \$30,000 annually
- Part-time workers
- Single adults
- Residents under 30
- Mothers
- Residents with less than a college education

Is anyone in your household currently or formerly incarcerated in jail or prison?

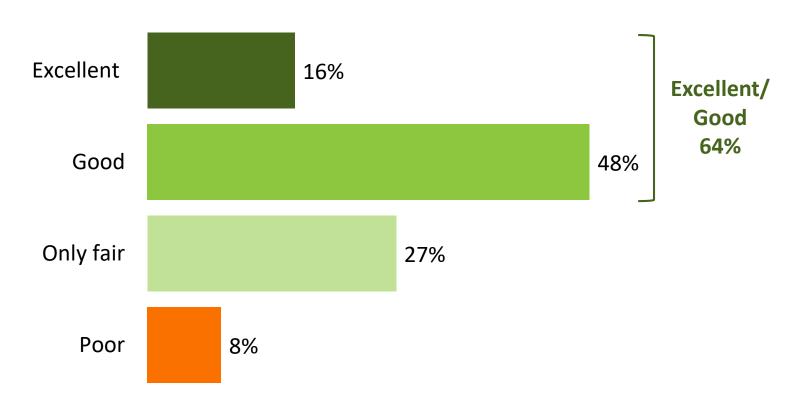




Impressions of Life in Oakland and City Government

Nearly two-thirds of residents rate Oakland as an "excellent" or "good" place to live.

Generally speaking, how would you rate Oakland as a place to live: Is it an excellent place to live, a good place, only fair, or a poor place to live?



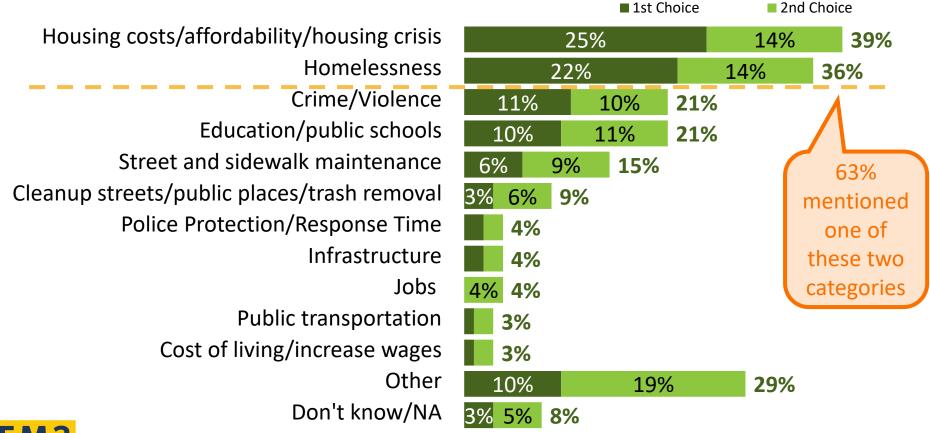


Specific Budget Priorities

Homelessness and housing are clearly the top issues residents want to see prioritized.

In the upcoming two-year budget, what are the <u>two</u> most important issues facing Oakland residents <u>that you would like to see prioritized in the City government budget</u>?

(Open-Ended)



Housing emerged as a key concern in 2017 and has remained one; homelessness is now named a top issue by three times as many.

(1st Choice; 3% and Above Shown)

Issues	2000	2002	2005	2015	2017	2018
Housing costs/ Affordability/Housing crisis	8%	12%	5%	10%	26%	25%
Homelessness	3%	4%	2%	2%	7%	22 %
Crime/Violence	19%	26%	22%	20%	15%	11%
Education/Public schools	33%	14%	35%	17%	13%	10%
Street and sidewalk maintenance	3%	4%	4%	8%	6%	6%
Jobs/Keeping businesses	5%	3%	4%	7%	3%	0%



Next, respondents were presented with a list of services and asked to make trade-offs.

I am going to mention some of the services the City provides its residents. Every two years, the City faces hard choices about these services in order to balance its budget. After you hear each one, please tell me whether you think cuts should be made to that service in order to balance the budget, or whether you would be willing to pay additional taxes or fees to maintain or improve that service.

If they were...

Willing to pay additional taxes or fees to maintain or improve a service

They were then asked if they would be willing to pay...

Significantly more to improve that service

OR

A little more to maintain that service

If they thought...

Cuts should be made to a service in order to balance the budget

They were then asked if they would you be willing to make...

Just some cuts to that service

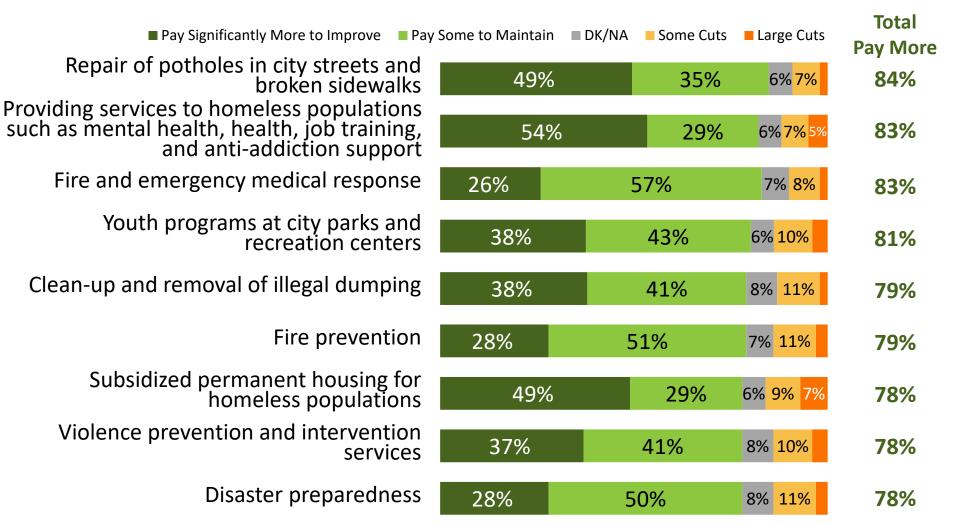
OR

to that service



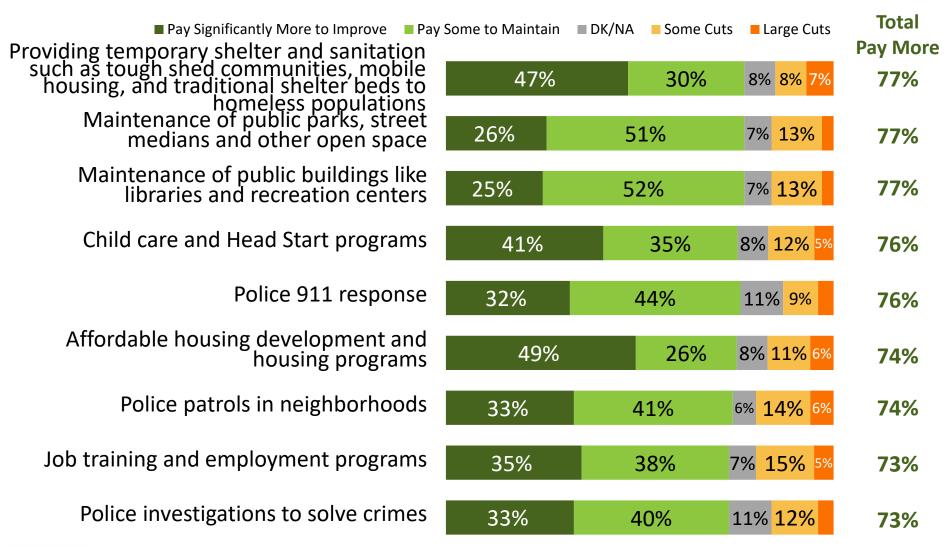
13

Key areas of desired investment included street repairs and homeless services.



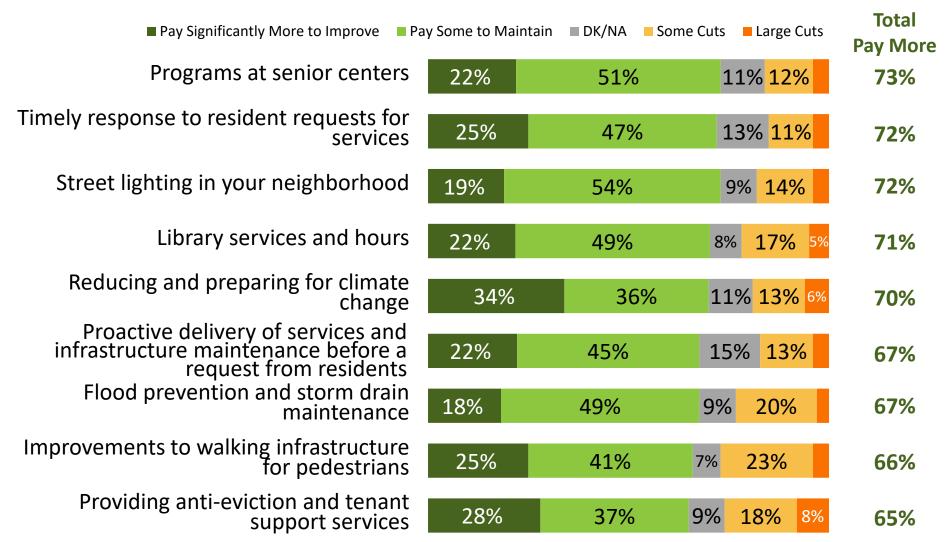


Nearly half would pay significantly more to support other housing investments.



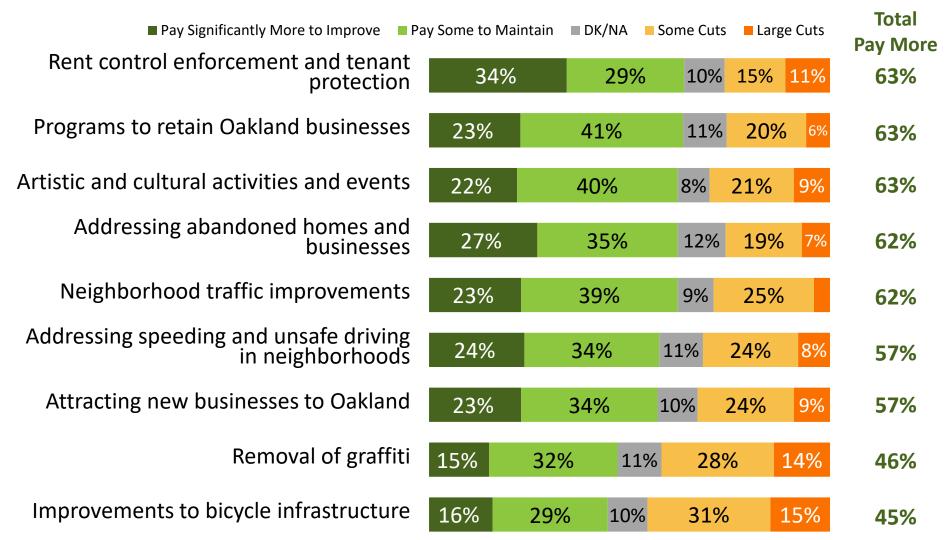


One-third would pay more to improve climate change reduction/preparation.





Graffiti removal and bicycle infrastructure improvements were the lowest priorities.

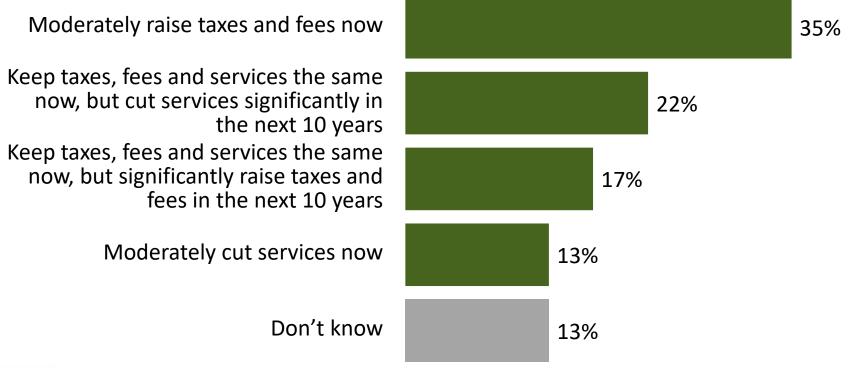




Balancing Long Term Budget Challenges

Given the choice, a plurality preferred moderately raising taxes and fees now to cutting services or putting off action.

Over the next ten years, the City of Oakland will face tens of millions of dollars in budget shortfalls for employee health and retirement benefits. To keep a balanced budget, the City will have to raise taxes and fees or make cuts to City services. I am going to read you four potential options, and I would like you to tell me which comes closest to what you would prefer.





Taken together, a plurality favored acting now, whether making cuts or raising taxes.





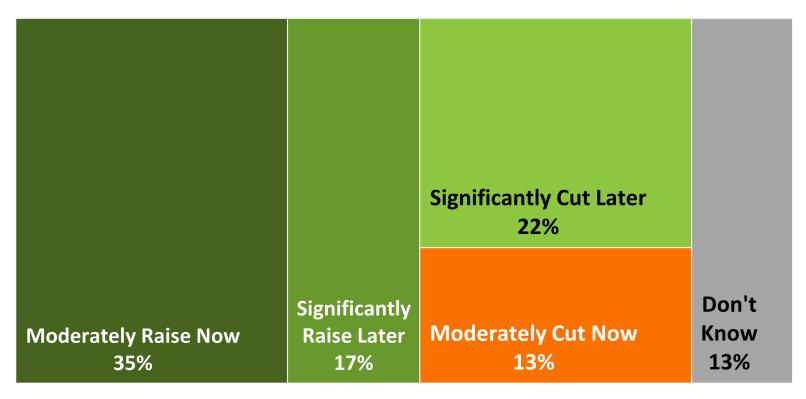
By 17 points, Oakland residents would rather the City raise taxes and fees.

Raise

Cut

52%

35%

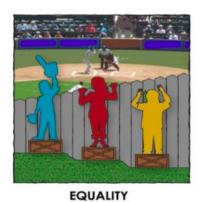




Race and Equity

Next, residents were given a brief bit of context about the City's equity efforts, and asked to prioritize selected outcomes.

Through its budget, the City can invest more in equity for communities of color, that is, people who are African-American, Latino, Asian or Pacific Islander, American Indian or Native American, or some other identity that is not white. I am going to read you a list of different categories of City programs and services, and I would like you to tell me whether you think it is extremely important, very important, somewhat important, or not too important to invest in improving equity for each one.

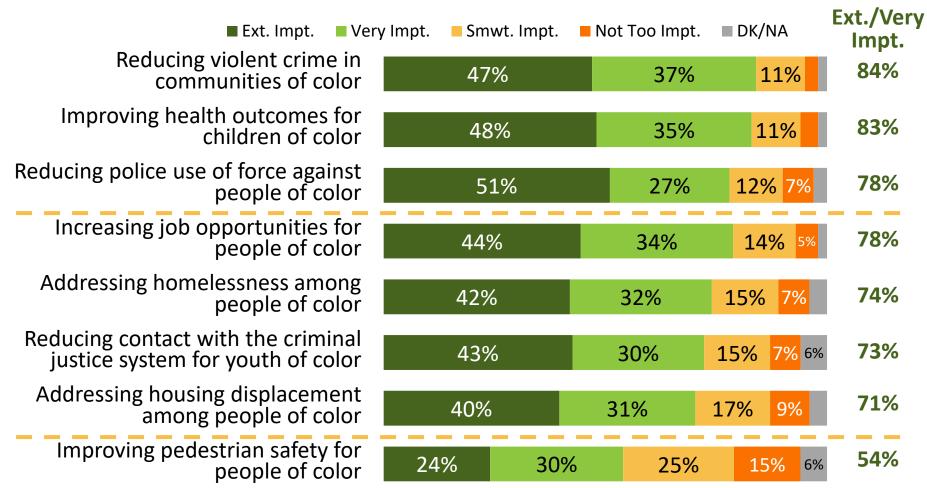




EQUITY



Reducing violent crime and police use of force, and improving health outcomes for children, were the most important priorities.





For more information, contact:





1999 Harrison St., Suite 2020 Oakland, CA 94612 Phone (510) 451-9521 Fax (510) 451-0384

Curt Below

Curt@FM3research.com

Miranda Everitt

Miranda@FM3research.com