Quarterly Code Enforcement Report FY 2018-2019 Q1 July 2018 – September 2018

CODE ENFORCEMENT & INSPECTION





City of Oakland

Planning and Building Department February 19, 2019



Planning & Building Dept.

Contents

- I. What is Code Enforcement?
- II. Who does Code Enforcement?
- III. Code Enforcement Definitions
- IV. FY2018-2019 Q1 Statistics
- V. Current Initiatives
- VI. Questions



What is Code Enforcement?

PBD's Code Enforcement Services(CES) enforces compliance with building, housing, and zoning codes for regulations on Private and Public Property per Oakland Municipal Code Chapters 8.24.020; 8.58.400; 15.08; and 17.1110.

Inspection and response to complaints address violations related to Oakland Housing Code and Zoning Regulations



Who does Code Enforcement?

- Code Enforcement Services(CES) falls under the Building Bureau. The team includes:
 - Building Official
 - Principal Inspection Supervisor
 - 2 Senior Inspectors
 - > 15 Code Enforcement Inspectors
 - Of these 15, two are assigned to each Council District; one is dedicated to Investor-Owned Property and Clean-Up Contract Management; and one is a "floater" who may be assigned across groups



Code Enforcement Definitions

- Blighted Property: Abandoned Building or Structure, Attractive Nuisance, a Building or Structure Which is in a State of Disrepair and/or a Property Inadequately Maintained.
- **Building Maintenance:** Regulations controlling the use, occupancy, locations, and maintenance of all residential and non-residential buildings, structures, portions thereof and real property.
- **Zoning:** Regulations related to compliance with residential, commercial, and industrial zones that include, for example, fence height, business in residential areas, persistent noise, excessive signage and other unapproved activity.





Complaints Vs. CES Inspections FY 2018-19 Quarter 1 (July 2018 – September 2018)

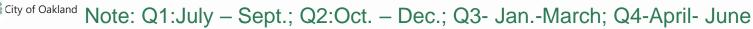
Туре	Blighted Property	Building Maintenance	Zoning	Total
Complaints	612	459	88	1,159
1 st Inspection	440	437	56	933
Follow-up/Monitoring Inspection	515	1,004	72	1,591
Total Inspections by Type*	955	1,441	128	2,524

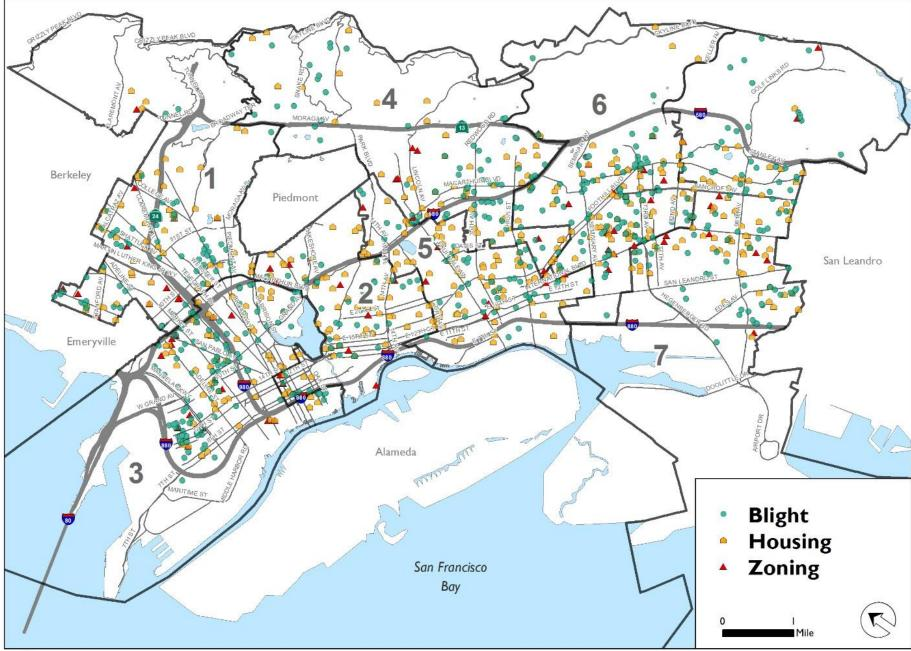
*Sum of 1st Inspections and Follow-up/Monitoring Inspection



Volume of CES 1st Inspections since FY2017 Quarter 1 – FY2019 Quarter 1

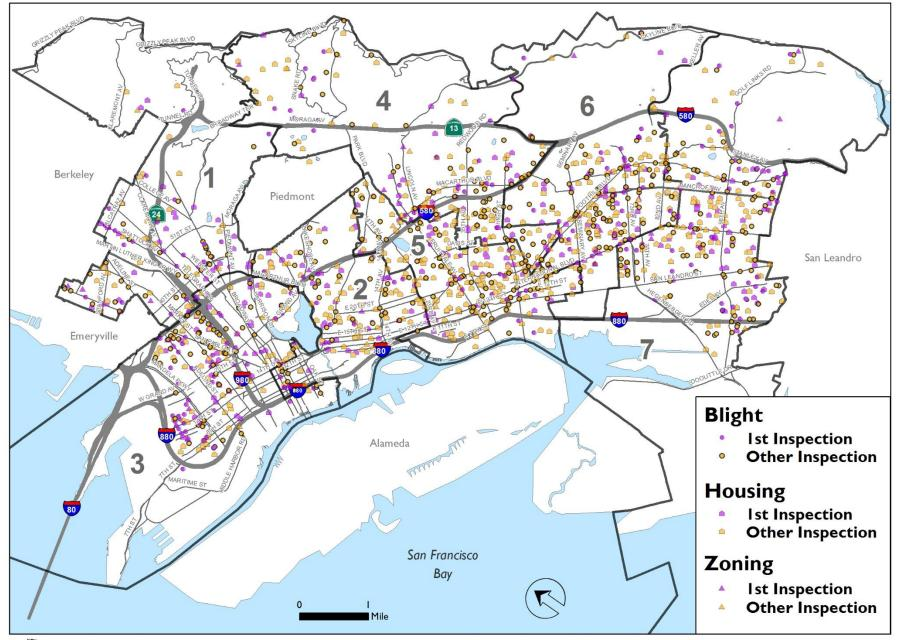








Code Enforcement Complaints July - Sept 2018



Code Enforcement Inspections July - Sept 2018

CITY OF OAKLAND

Enforcement Actions for Compliance or Abatement

Quarter	Clean-up Contract	Repeat Violators	Stop Work Order	Compliance Plan
July 2017 – September 2017	16	13	20	7
October 2017- December 2017	8	8	20	3
January 2018 – March 2018	6	3	39	7
April 2018 – June 2018	16	17	59	16
July 2018 – September 2018	5	8	56	7



Fees Assessed

	Cases Invoiced	Fees (Includes Bonds)	Bonds for Compliance Plan
July 2017 – September 2017	129	\$343,653.30	\$37,000.00
October 2017- December 2017	211	\$422,919.52	\$4,000.00
January 2018 – March 2018	190	\$427,571.80	\$4,400.00
April 2018 – June 2018	398	\$764,364.44	\$3,700.00
July 2018 – September 2018	105	\$248,200.39	\$20,000.00



Current Initiatives Underway

- Update Standard Operating Procedures and Train Staff
- Copies of NOVs concerning Housing and Habitability Violations are now sent to HCD to ensure Tenants are notified of their rights and potential relocation benefits under OMC 15.60
- > Development of Key Performance Indicators
- Coordination with Fire to perform Joint Inspections on cases concerning Life Safety and unpermitted work issues.
- Notice of Violations available to public at <u>https://aca.accela.com/OAKLAND/Cap/CapHome.aspx?</u> <u>module=Enforcement&TabName=Enforcement</u>



Questions?